

#### Q1 2016 results – 21 April 2016

David Nuutinen, CEO Danko Maras, CFO Jacob Broberg, SVP IR

# **Q1 highlights**

#### Improved operating profit, stronger cash flow and lower net debt

- Net sales for the quarter increased by 3.4 per cent to SEK 1,358m (1,313).
- Operating profit increased to SEK 108m (90).
- Operating profit, adjusted increased to SEK 126m (108).
- Cash flow from operating activities increased to SEK 253m (223).
- Net debt/EBITDA was 2.78x (3.60).





### **Overall market and sales development**

#### Total sales growth of 3.4 per cent

Icotta

- Positive to flat total market developments, except in Italy
- Sales grew or was unchanged in all markets except Italy, Denmark and Norway
- Organic growth -0.7 per cent facing a strong comparator
- Positive sales trend in Sweden and Finland driven by pick-and-mix
- In Denmark and Norway sales of pastilles declined and in Italy sales declined in sugar confectionery and pastilles



3

### **Increased net sales and improved EBIT**

SEKm	Jan-Mar 2016	Margin %	Change %	Jan-Mar 2015	Margin %	Rolling 12	Full year 2015
Net sales	1,358		3.4 <sup>1</sup>	1,313		5,719	5,674
Gross profit	506	37.3	3.1	491	37.4	2,226	2,211
Operating profit, adjusted	126	9.3	16.7	108	8.2	708	690
Operating profit (EBIT)	108	8.0	20.0	90	6.9	689	671
Net financial items	-46			-48		-176	-178
Profit before tax	62		47.6	42		513	493
Profit for the period	44		33.3	33		397	386

1) Organic growth at constant exchange rates and comparable units -0.7 per cent for the quarter.





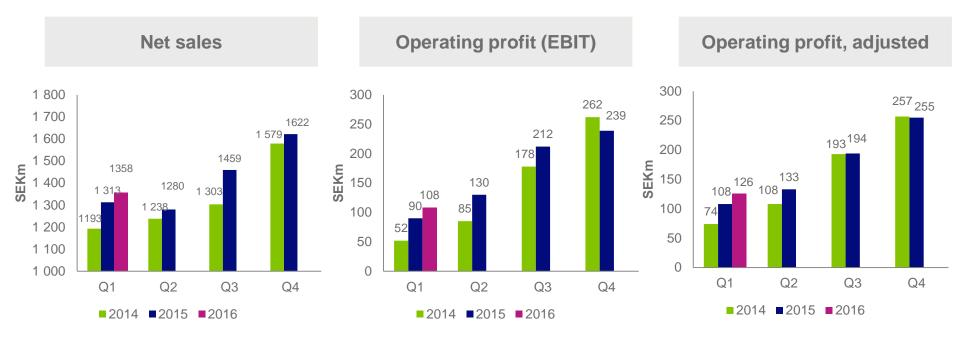
### **Changes in net sales**

Changes in net sales, %	Jan-Mar 2016	Jan-Mar 2015	Full year 2015
Organic growth	-0.7%	4.0%	1.5%
Structural changes	4.9%	2.7%	3.9%
Changes in exchange rates	-0.8%	3.4%	1.4%
Total	3.4%	10.1%	6.8%





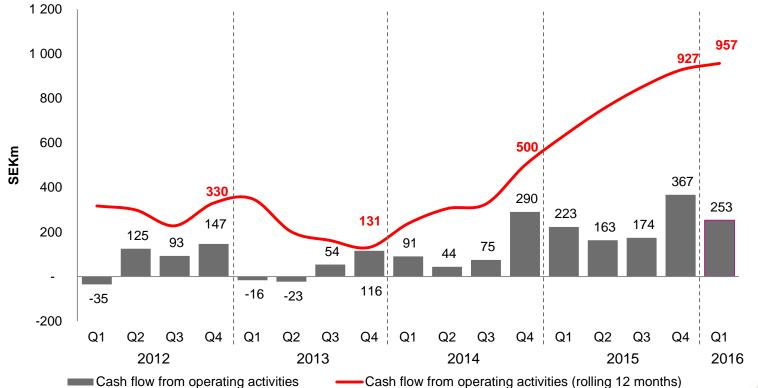
# Net sales, Operating profit (EBIT) and Operating profit, adjusted







#### Strong cash flow from operating activities





7



## **Continued strong cash flow**

SEKm	Jan-Mar 2016	Jan-Mar 2015	Rolling 12	Full year 2015
Cash flow from operating activities before changes in working capital	121	66	752	697
Cash flow from changes in working capital	132	157	205	230
Cash flow from operating activities	253	223	957	927
Cash flows from investments in property, plant and equipment and intangible assets	-38	-55	-144	-161
Cash flow from other investing activities	-	-	-206	-206
Cash flow from investing activities	-38	-55	-350	-367
Cash flow from operating and investing activities	215	168	607	560
Cash flow from financing activities	-90	-245	-363	-518
Cash flow for the period	125	-77	244	42





### **Financial leverage**

Continued decrease in Net debt/EBITDA, x







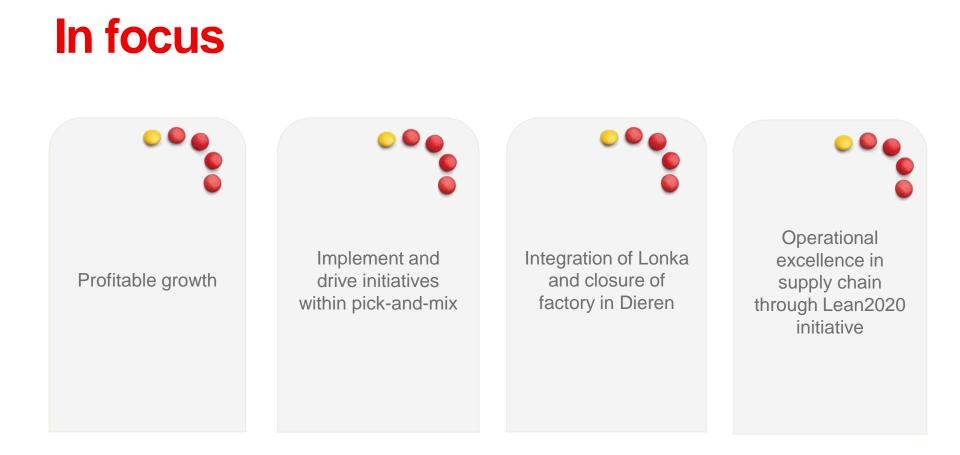
# Integration of Lonka according to plan

#### Will in 2017 support Cloetta's margin target of 14%

- Lonka's sales, marketing and purchasing activities now integrated into Cloetta.
- Integration of the Roosendaal factory into Cloetta's ERP-system has started.
- The planned closure of the factory in Dieren, the Netherlands, is progressing according to plan.
  - One-off costs and capital investments of approximately SEK 120m
  - Savings from the closure of the factory, insourcing of production and synergies will generate annual savings of at least SEK 35m











### **Q1 selection of product launches**

#### The Netherlands

SPORTLIFE

4 PACK

**TELET** 

Finland









#### **Sweden and Denmark**



Italy

rlari



#### **Denmark**



#### **Norway**















Sweden





#### **Disclaimer**

- This presentation has been prepared by Cloetta AB (publ) (the "Company") solely for use at this presentation and is furnished to you solely for your information and may not be reproduced or redistributed, in whole or in part, to any other person. The presentation does not constitute an invitation or offer to acquire, purchase or subscribe for securities. By attending the meeting where this presentation is made, or by reading the presentation slides, you agree to be bound by the following limitations.
- This presentation is not for presentation or transmission into the United States or to any U.S. person, as that term is defined under Regulation S promulgated under the Securities Act of 1933, as amended.
- This presentation contains various forward-looking statements that reflect management's current views with respect to future events and financial and operational performance. The words "believe," "expect," "anticipate," "intend," "may," "plan," "estimate," "should," "could," "aim," "target," "might," or, in each case, their negative, or similar expressions identify certain of these forward-looking statements. Others can be identified from the context in which the statements are made. These forward-looking statements involve known and unknown risks, uncertainties and other factors, which are in some cases beyond the Company's control and may cause actual results or performance to differ materially from those expressed or implied from such forward-looking statements. These risks include but are not limited to the Company's ability to operate profitably, maintain its competitive position, to promote and improve its reputation and the awareness of the brands in its portfolio, to successfully operate its growth strategy and the impact of changes in pricing policies, political and regulatory developments in the markets in which the Company operates, and other risks.
- The information and opinions contained in this document are provided as at the date of this presentation and are subject to change without notice.
- No representation or warranty (expressed or implied) is made as to, and no reliance should be placed on, the fairness, accuracy or completeness of the information contained herein. Accordingly, none of the Company, or any of its principal shareholders or subsidiary undertakings or any of such person's officers or employees accepts any liability whatsoever arising directly or indirectly from the use of this document.

